


National Precast Concrete Association


WORKING SAFELY IN A PRECAST YARD



Wear your required Personal Protective Equipment (PPE)



Don't run, walk
Be alert and aware of your
surroundings.
Look for moving equipment.







SPED LIMIT


Obey all traffic signs and follow the posted speed limit. Stop completely, look both directions and proceed with caution when clear.





If you work on flat bed trailers, always be aware of your footing. Make sure to look before you step. You have the potential of falling off the trailer if you are not looking where you step.

Plan your work in advance to prevent injuries while handling materials and working with equipment.









Keep your work areas and roads orderly and clean. This helps minimize slips, trips and falls.

Inspect ALL your equipment before each use. Make sure everything is in good repair and if it's not, put it out of service and report it.

PRE - SHIFT FORKLIFT INSPECTION SHEET




AND REPAIR ORDER

UNIT#
(UNIDAD)
HOURS (HORAS)
SHIFT (CAMBIO)
Hydraulic Oil Level (Nivel del aceite hidráulico)
Hydraulic Hoses (mangueras hidráulicas)
Capacity Plate (Placa de capacidad)
Working Lights (Luces de trabajo)
Wheels and Tires (Rines y Ruedas)
Warning Lights (Luces de advertencia)
Beacon lights (Luz de Advertencia) Seat Belt (cinturón de seguridad)
Fire Extinguisher (Extintor de fuego)
E NOT WORKING THE FORKLIFT CAN NOT BE USED-
ESTÁN TRABAJANDO, NO SE PUEDE USAR EL ELEVADOR
ESTÁN TRABAJANDO, NO SE PUEDE USAR EL ELEVADOR
están trabajando, no se puede usar el elevador / Orden de reparación
/ Orden de reparación



- Recycle hazardous and non-hazardous waste in proper drums.
 Do not leave left over materials behind.
- Clean up spills immediately





Store and stack product neatly and straight to keep from falling and getting damaged.





TEAMWORK

WORKING TOGETHER WE CAN PROTECT THE ENVIRONMENT AND PREVENT INJURIES